## **Zoom Flex Extra Large Fiber Flag**

#### ZOOM-FLX-XL-2 ZOOM-FLX-XL-E

The Zoom Flex Extra Large Flag is a towering solution for your display needs. The flag can extend over 18 feet in height, depending on which shape option is being used (Feather, Straight, Teardrop and Edge shapes are available). Despite its size, Zoom Flex is lightweight, wind resistant, portable and durable. Ground stake and storage bag are included. Product not designed to withstand adverse weather or high wind. Weather damage is not covered by product warranty.



## features and benefits:

- Can be used indoors or out
- Graphic rotates in wind
- Ground stake and storage bag included
- Water fillable donut adds stability to
- the floor base (recommended)

#### dimensions:

Hardware

shape)

Shipping

Graphic Six month warranty. Assembled unit: Maximum (dimensions may vary based on Visit: https://www.theexhibitorshandbook.com/ FLEX: 34.63" w x 223.75" h x 1.75" d download-graphic-templates 880mm(w) x 5684mm(h) x 45mm(d) additional base options: FLEX-EDGE: 46"w x 202.1"h x 1.75"d 1168mm(w) x 5133mm(h) x 45mm(d) Shipping dimensions (hardware only):

FLEX: 49" | x 4" h x 4" d 1245mm(l) x 102mm(h) x 102mm(d)

FLEX-EDGE: 57"(I) x 6"(w) x 4"(d) 1449mm(l) x 152mm(w) x 102mm(d)

Approximate total shipping weight:

FLEX: 8lbs / 4 kg FLEX-EDGE: 9lbs / 5kg

## additional information:

Double-sided graphic includes opaque liner.

For applications below 40°, use sand in place of water.

Graphics will pack in a separate box.

- Four graphic shape options: Flex- Feather,

Straight, Teardrop, and Edge-rectangle.

- Additional sizes available

manufacturer defects

- Includes carry bag or case

- Double-sided graphic available

- One year hardware warranty against

Wind rating: 37mph / 60kph max

Use in adverse weather voids all warranties.

\*See supplement for more information on bases

\*For best

performance

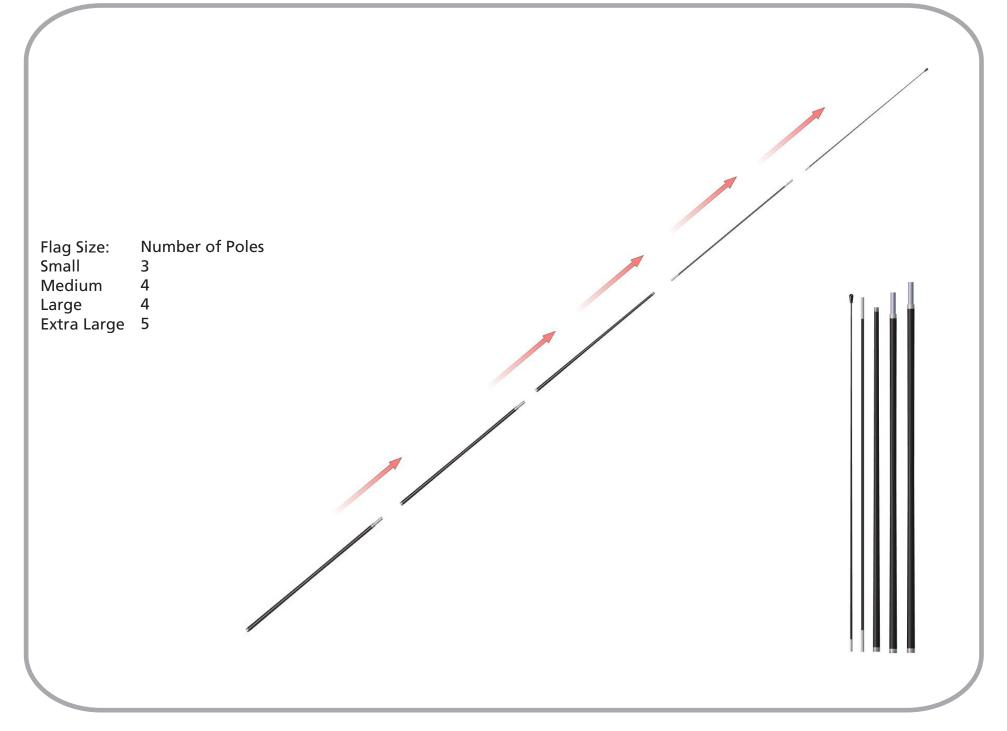
drive the flag holder in

flush to the ground

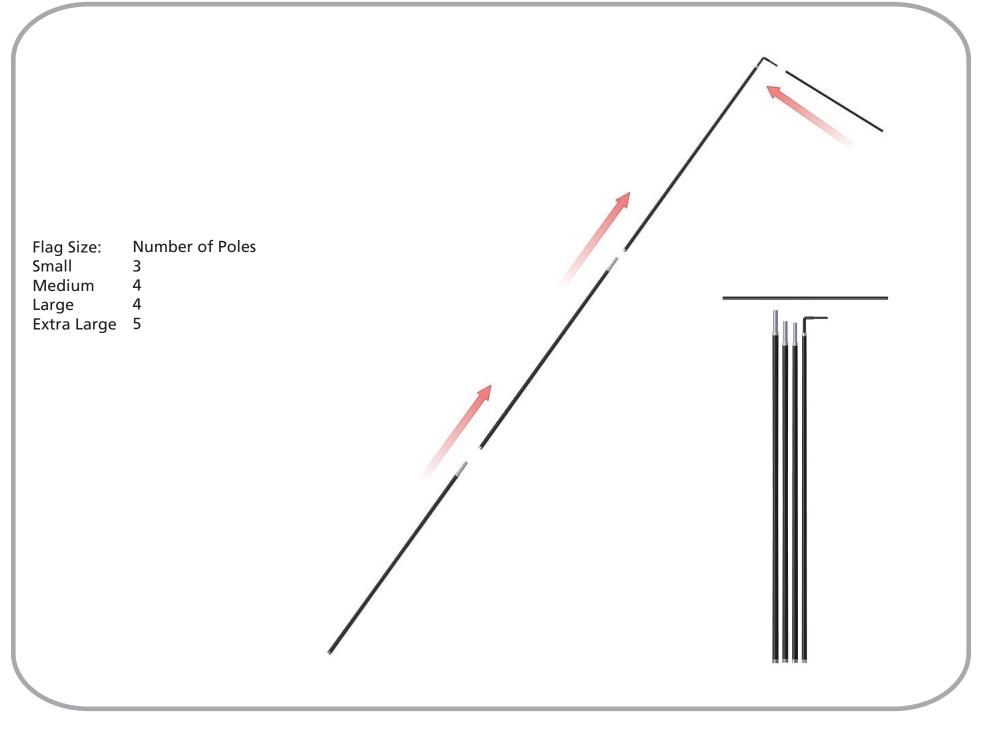
We are continually improving and modifying our product range and reserve the right to vary the specifications without prior notice. All dimensions and weights guoted are approximate and we accept no responsibility for variance. E&OE. See Graphic Templates for graphic bleed specifications.

paper, steel, and plastics.

#### SET-UP ZOOM-FLEX

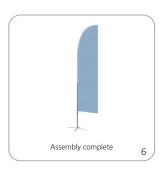


### SET-UP ZOOM-FLEX-EDGE




#### Attaching Graphic for ZOOM-FLEX





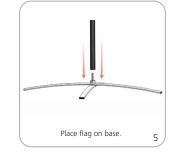
#### Attaching Graphic for ZOOM-FLEX-EDGE



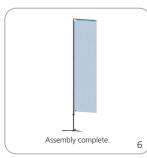









5



## **Zoom Flag Bases**



# **Optional Zoom Flag Accessory**

#### TNT-ZOOM-ACC

Recommended for Small and Medium flags.

#### Components









### Step by Step



Step 1. Clamp the two accessory pieces to the chosen tent leg.



**Step 2.** Lock the accessory pieces in place with the included screws.



**Step 3.** Unscrew the pole pin wing nut, slide the pin through the accessory piece hole, and lock in place with the wing nut.

Place your Zoom Flag pole on the pole pin.