

SACAGAWEA DESIGNS

**NOTE:** Graphic files must be @ 150 dpi Finished Size. DO NOT send Flattened Files. Production can not manipulate the content, proportion or color of these files.

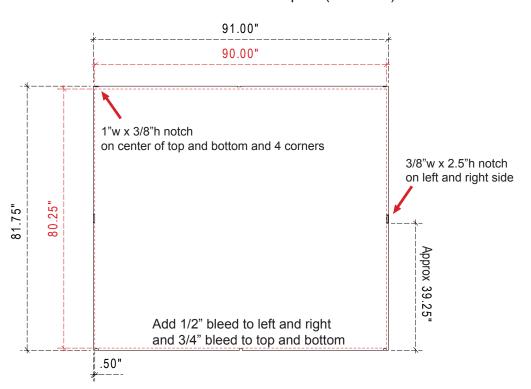
**Product Name:** VK-2112

Process: Colossus 8-Color

Material: Poly Knit 9

**Effective Date:** 09/20/13

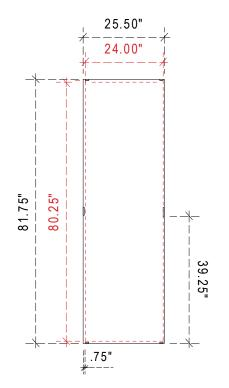
#### Backwall Tension Fabric Graphic (Included)



Finished Size: 91"w x 81.75"h Live Area: 90"w x 80.25"h

Sew 1/2" hook Velcro into front perimeter

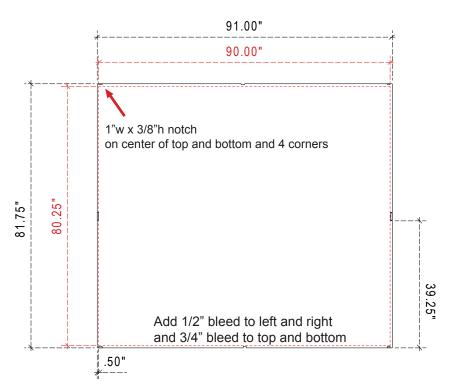
#### Banner Section Graphic (Included)



Finished Size: 25.5"w x 81.75"h Live Area: 24"w x 80.25"h

Sew 1/2" hook Velcro into front perimeter

## Backwall Large Section Graphic (Included)



Finished Size: 91"w x 81.75"h Live Area: 90"w x 80.25"h

Sew 1/2" hook Velcro into front perimeter



## Sacagawea **Backwall Accessories** (Counter/Monitor)

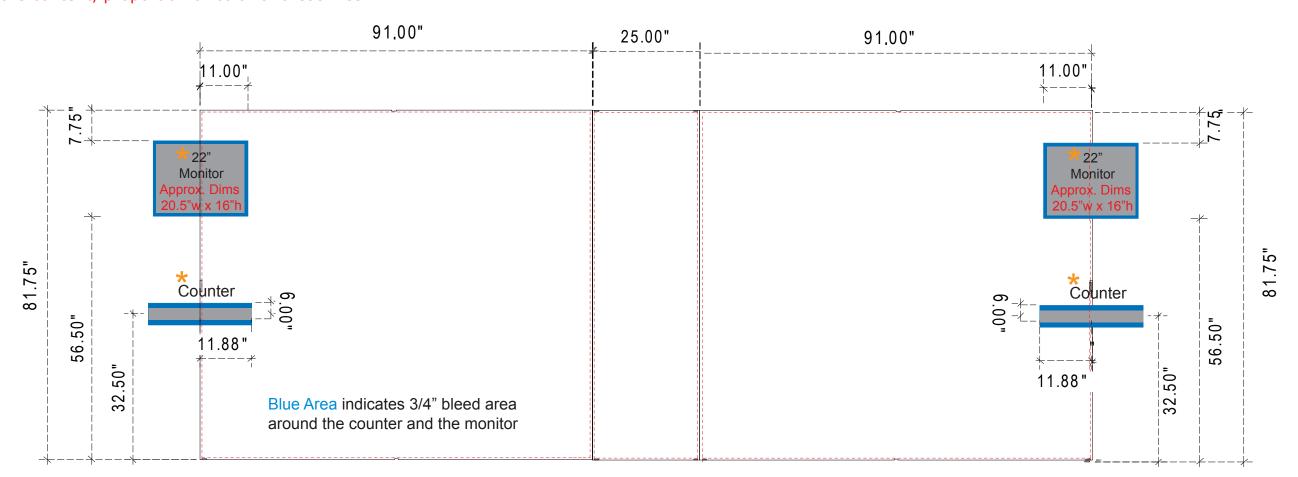
**Product Name:** VK-2112

Process: Colossus 8-Color

Material: Poly Knit 9

Effective Date: 09/20/13

**NOTE:** Graphic files must be @ 150 dpi Finished Size. DO NOT send Flattened Files. Production can not manipulate the content, proportion or color of these files.



**NOTE:** When adding Monitors and Counters to the Sacagawea unit, portions of the graphic will be covered. Please design graphic layout according to suggested locations.

-See Header Graphic Dims for header locations.\*

**NOTE:** These dimensions are for graphic layout purposes. Graphic needs to be cut and test fitted to Sacagawea frame.



## Sacagawea **Straight Canopy** Structure Dims VK-2112

**NOTE:** Graphic files must be @ 150 dpi Finished Size. DO NOT send Flattened Files. Production can not manipulate the content, proportion or color of these files.

Single Sided: NO Double Sided: YES

## **Fabric Option**

Knit 9 Unprinted Twill

## **Print/Cut Size**

115" (w) X 38" (h) 114" (w) X 38" (h)

### **Final Size**

114" (w) X 19" (h) 113" (w) X 19" (h)

# **Zipper Length**

113.25" 113.25"

## **Sewing Instructions:**

Zipper sewn across top. Seam sides using a 1/2" seam. Test hang on frame. **Product Name:** VK-2112

Process: See Below

Material: See Below

**Effective Date:** 09/20/13





**NOTE:** Graphic files must be @ 150 dpi Finished Size. DO NOT send Flattened Files. Production can not manipulate the content, proportion or color of these files.

**Product Name:** VK-2112

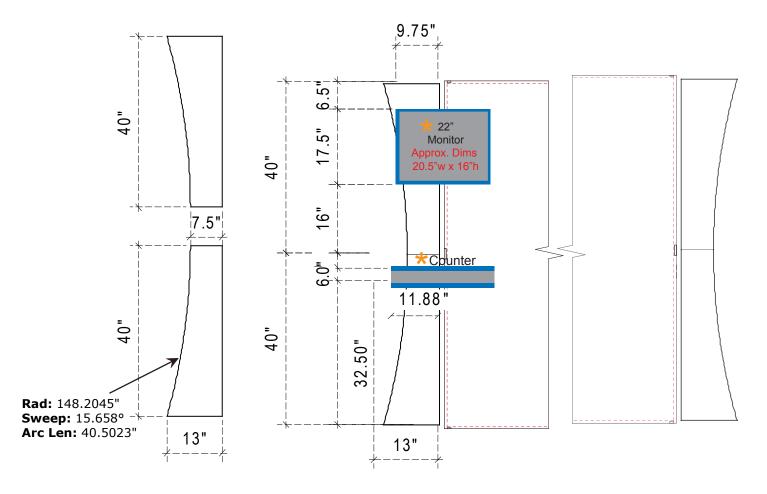
**Process:** Direct Print

Material: 1/8" Sintra or Plex

**Effective Date:** 09/20/13

A small portion of your graphic(s) may be hidden by monitor and counter. Please use these diagrams to position your graphics correctly.

Convex Wing for P-Series 20' Unit includes (2) Bottom Panels and (2) Upper Panels



**NOTE:** These dimensions are for graphic layout purposes. Graphic needs to be cut and test fitted to Sacagawea frame.





## Sacagawea **Pedestal Insert** Dims VK-2112 Model MOD-1243

**Product Name:** VK-2112

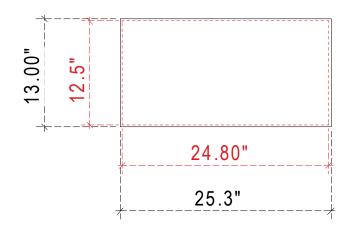
**Process:** Direct Print

Material: 1/8" Sintra

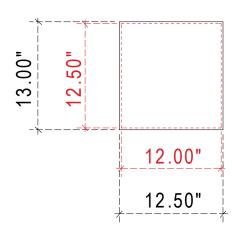
**Effective Date:** 07/22/13

**NOTE:** Graphic files must be @ 150 dpi Finished Size. DO NOT send Flattened Files. Production can not manipulate the content, proportion or color of these files.

Pedestal Front Insert Material: 1/8" Sintra



Pedestal Side Insert Material: 1/4" Sintra



Finished Size: 12.5"w x 13"h Graphic live area: 12"w x 12.5"h

Add 1/4" bleed around perimeter

Finished Size: 25.3"w x 13"h Graphic live area: 24.8"w x 12.5"h

Add 1/4" bleed around perimeter